

Miniature Brass Body Regulator Water and Compressed Air Service 1/8" and 1/4" PTF Port Sizes

- Compact design, corrosion resistant construction
- Brass body with choice of plastic or brass bonnet
- Plastic bonnet equipped with low torque, non-rising pressure adjusting knob. Snap action knob locks pressure setting when pushed in
- Brass bonnet equipped with pressure adjusting screw
- Non-relieving models for air and water service
- Relieving models for air service allow reduction of outlet pressure even when the system is dead-ended
- Can be disassembled without the use of tools or removal from the air or water line



Ordering Information. Models listed include PTF threads, plastic bonnet with knob adjustment, non-relieving diaphragm, 5 to 100 psig (0.3 to 7 bar) outlet pressure adjustment range⁺, and without gauge.

Port	Model	Flow [*] scfm (dm ³ /s)	Flow ^{**} gpm (lpm)	Weight Ib (kg)
1/8" PTF	R06-121-NNKA	12 (5.7)	1.3 (4.9)	0.2 (0.09)
1/4" PTF	R06-221-NNKA	12 (5.7)	1.3 (4.9)	0.2 (0.09)

* Approximate flow with 100 psig (7 bar) inlet pressure, 90 psig (6.3 bar) set pressure and a 15 psig (1 bar) droop from set.

** Approximate flow with100 psig (7 bar) inlet pressure, 60 psig (4 bar) set pressure and a 15 psig (1 bar) droop from set.

Alternative Models

		$R 0 6 - \star \star \star - \star \star \star$	
Port Size	Substitute	Threads	Substitute
1/8″	1	PTF	А
1/4"	2		
		Outlet Pressure Adjustment Ranget	Substitute
Bonnet	Substitute	1 to 10 psig (0.1 to 0.7 bar)	A
Plastic	21	5 to 50 psig (0.3 to 3.5 bar)	E
Brass	22	5 to 100 psig (0.3 to 7 bar)	К
		5 to 125 psig (0.3 to 8.6 bar)	L
Diaphragm	Substitute		
Relieving	R	Gauges	Substitute
Non relieving	N	With	G
		Without	Ν

† Outlet pressure can be adjusted to pressures in excess of, and less than, those specified. Do not use these units to control pressures outside of the specified ranges.

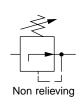
Phone 303-794-2611

ISO Symbols

ALE-5-2



NORGREN



Littleton, CO USA

www.norgren.com



Technical Data

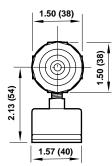
Fluid: Water and compressed air
Maximum pressure: 400 psig (27 bar)
Operating temperature
Water service: 35° to 150°F (2° to 65°C)†
Air service: -30° to 150°F (-34° to 65°C) *†
* Air supply must be dry enough to avoid ice formation at temperatures below 35°F (2°C).
Typical flow for water service at 100 psig (7 bar) inlet pressure, 60 psig (4 bar) set pressure and a droop of 15 psig (1 bar) from set: 1.3 gpm (4.9 lpm)
Typical flow for compressed air service at 100 psig (7 bar) inlet pressure, 90 psig (6.3 bar) set pressure and a droop of 15 psig (1 bar) from set: 12 scfm (5.7 dm³/s)

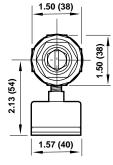
Gauge ports: 1/8" PTF Materials Body: Brass

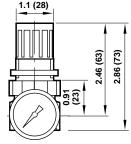
Body. Blass Bonnet Standard: Acetal resin Optional: Brass Valve: Brass/nitrile Valve seat: Acetal resin Elastomers: Nitrile

All Dimensions in Inches (mm)

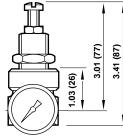
Panel mounting hole diameter: Models with plastic bonnet: 1.19" (30 mm) Models with brass bonnet: 0.81" (21mm) Maximum panel thickness: 0.25" (6 mm)





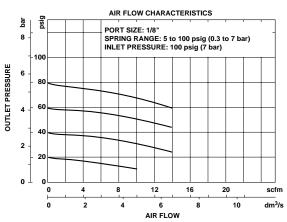


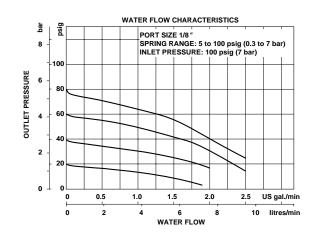
Models with Plastic Bonnet



Models with Brass Bonnet







Service Kits

Item	Туре	Part number
Service kit	Relieving	3407-18
Sel VICE KIL	Non relieving	3407-17

Service kit includes slip ring, diaphragm, standard valve seat with o-ring, valve, valve spring.

† Brass bonnet & body combination max temperature 200°F

